Alemba Customer Engagement

An Overview

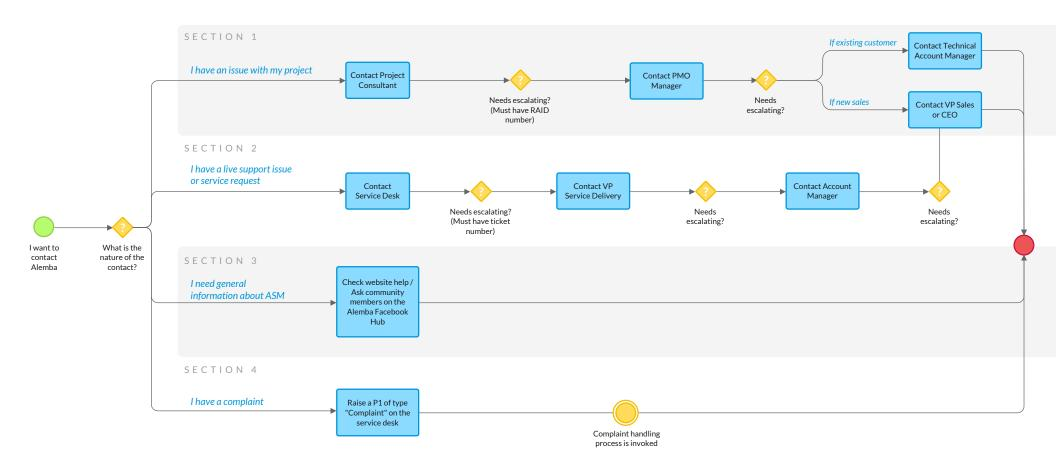


Contents

Contact Alemba	3
Know the Alemba team	4
Section 1: Engagement under managed project	5
Project Implementation:	5
Section 2: Logging calls with Alemba	6
The Alemba Portal	7
The Service Request Catalog	7
SLAs and Escalation	8
Section 3: Alemba online help and Facebook community	9
Alemba Online Help	9
The Alemba Facebook Hub	10
The Alemba Virtual Exhibition	11
The Alemba Newsletter	11
Section 4: Complaint Handling Procedure	12
Process Overview	12



Contact Alemba





Know the Alemba team



Simon Nugent
CEO
+44 (0) 203 479 7900
simon.nugent@alemba.com



Laurence Scott-Mackay
VP Sales
laurence.scott-mackay@alemba.com



Dave Ball

VP Product

dave.ball@alemba.com



Clark Stalham

VP Service Delivery

clark.stalham@alemba.com



emily.taggart@alemba.com

Emily Taggart

PMO Manager



Technical Account Manager Asia Pacific

Simon Hunter-Ward

simon.hunter-ward@alemba.com



Chris Forster
Technical Account Manager
UK & Europe

chris.forster@alemba.com



Rochelle McLaughlin Technical Account Manager NZ

rochelle.mclaughlin@alemba.com



Mari Stanfield
Technical Account Manager
USA

mari.stanfield@alemba.com



Section 1: Engagement under managed project


We expect your Alemba project to run smoothly but in case there are issues that occur we have a defined engagement process in place to deal with humps and bumps that can befall even the best run projects.

Your assigned Alemba Project Consultant is your first contact point for Risks, Assumptions, Issues and Dependencies (RAID) Items. All items are tracked using our internal project management system. Any issues not satisfactorily closed out should be raised with your with your Alemba Project Co-Ordinator and PMO Manager.

Project Issues are discussed on a weekly basis between the Project Co-Ordinator, PSO Regional Lead, Product Consultant and the PMO Manager in the associated territory. Each meeting discusses Resourcing, Scheduling, Budgetary, Technical and Customer Satisfaction up to the current project delivery point.

Any project critical issues that do not have a defined mitigation plan will attempt to be resolved in that meeting. If a decision cannot be made, then a plan to work towards mitigating the issue is produced.

There may be times that you also wish to escalate if you feel the issue is not being dealt with in the correct manner. In those rare situations please escalate according to the workflow diagram on page 3.





Section 2: Logging calls with Alemba

There are three ways to log calls with Alemba:

By phone

This is especially recommended for Critical calls

UK: +44 (0)131 241 1343

USA: +1 612 416 2177

Australia: +61 (0)2 5632 9243

New Zealand: +64 (0)4 488 7481

@ By email

The service will automatically log a call even if you have not registered your details with Alemba. servicedesk@alemba.com

L By portal

Use our Self Service Portal to log an incident at https://alemba.help

When logging a call, please provide as much information as possible. We recommend:

- Specific details on which part of the system the problem occurred
- Steps to recreate the issue
- Screenshots of any errors received in the system or the server event log.



The Alemba Portal

The Alemba Portal is a one stop shop for all your needs:

- Logging a Call or Service Request
- Viewing the history on your Calls
- Information on our latest releases and Maintenance Packages
- On-line Help
- Entry to the Alemba Forum
- Log and vote on Feature Suggestions
- Knowledge Bank
- Customer Feedback

The Service Request Catalog

The service request catalog is constantly evolving with new service actions allowing you to update and manage your ASM system.

You can access the Alemba Self Service Portal here:

https://alemba.help



SLAs and Escalation

Alemba provides customers with the below standard SLAs:

Priority	Description	First Call-Back Target	Resolution Target	Action	
24 HOUR 365 DAY SERVICE					
P1	Total system failure or failure of a major module. For example, the Incident or Request module.	Acknowledgement by Service Desk Analyst within 15 minutes	Continuous work towards a resolution 24 hours by 7 days a week, 365 days a year.	This level of failure must be logged by the P1 option on the front of the Alemba Customer Portal.	
	The system or module is completely unavailable. For Example: No Calls and/or Workflow Requests can be logged.			Continuous progress updates to Customer as resolution progresses.	
BUSINESS HOURS SERVICE					
P2	Severe problem impairing major business functions A secondary module of the system is useable but is impaired. For Example: A call can be logged but a particular field cannot be set.	Acknowledgement by Service Desk Analyst within 15 minutes	Continuous work towards a resolution business hours. (8am to 6pm in local time zone 5 days a week.)	An emergency fix will be supplied ASAP if appropriate.	
P3	Performance of job function is limited	Acknowledgement by Service Desk Analyst within 30 minutes	Fix or Workaround within 5 Working Days.	Where possible a workaround will be provided.	
P4	Non-critical problem and/ or product use questions Major module is unaffected however a technical function of the module is degraded For Example: Calls can be logged the history is saved and displayed but not in correct format	Acknowledgement by Service Desk Analyst within 30 minutes	Workaround or fix within 10 Working Days	Where possible a workaround will be provided.	
REQUEST	Feature requests and other non-critical questions	Acknowledgement by Service Desk Analyst within 30 minutes.	Response and advice provided in an appropriate time based on the nature of the request.	Core product feature requests may be included in the ASM Roadmap.	



Section 3: Alemba online help and Facebook community

Alemba Online Help

The Alemba online help is home to all of the information needed for setting up and configuring your Alemba Service Manager system, including:

- Installing and upgrading
- Configuring screens and message templates
- System and security settings
- Configuring IPK and Workflow
- Managing integrations

You can access the Alemba Online Help here:

https://docs.alemba.com/asm/

Welcome to ASM HERMES!

Erroring runed is those dated. Alemba Service Manager 10.6. HERMES Vor11

Jack E.

Service grant of the service dated with HERMES

Welcome to ASM HERMES!

Erroring runed is those dated. Alemba Service Manager 10.6. HERMES Vor11

Jack E.

Cetting Started with HERMES

Welcome to ASM HERMES!

Erroring runed is those dated. Alemba Service Manager 10.6. HERMES Vor11

Jack E.

Cetting Started with HERMES

Welcome to ASM HERMES!

Erroring run red is those dated. Alemba Service Manager 10.6. HERMES Vor11

Jack E.

Cetting Started with HERMES

Welcome to ASM HERMES!

Erroring run red is those dated. Alemba Service Manager 10.6. HERMES vor11

Jack E.

Cetting Started with HERMES

Welcome to ASM HERMES!

Erroring run red is those dated. Alemba Service Manager 10.6. HERMES vor11

Jack E.

Cetting Started with HERMES

Welcome to ASM HERMES!

Erroring run red is those dated. Alemba Service Manager 10.6. HERMES vor11

Jack E.

Cetting Started with HERMES

Welcome to ASM HERMES!

Erroring run red is those dated. Alemba Service Manager 10.6. HERMES vor11

Jack E.

Cetting Started with HERMES

Welcome to ASM HERMES!

Erroring run red is those dated. Alemba Service Manager 10.6. HERMES vor11

Jack E.

Cetting Started with HERMES

Welcome to ASM HERMES!

Erroring run red is those dated. Alemba Service Manager 10.6. HERMES vor11

Jack E.

Cetting Started with HERMES

Welcome to ASM HERMES!

Erroring run red is those dated. Alemba Service Manager 10.6. HERMES vor11

Jack E.

Cetting Started with HERMES

On 10.8 and started with HERMES

On 10.8 and

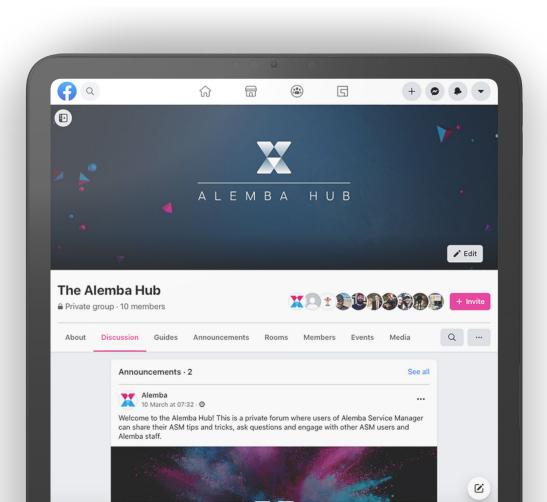
The Alemba Facebook Hub

The Alemba Hub is a private Facebook group where members can participate in discussions about Alemba Service Manager, share ideas, ask questions, and connect with Alemba staff and other ASM users in an informal setting.

The Alemba Hub is managed by Alemba product experts, who will ensure that any questions are answered in a timely manner.

How to join

- You will need an active Facebook account.
- Request to join the group using this link.- https://www.facebook.com/groups/alembahub
- Answer two questions and agree to the group rules. These measures have been put in place to ensure the safety and privacy of members.
- One of our admins will approve your application.
- That's it! You can now post any questions or comments about Alemba Service Manager and participate in discussion threads.





The Alemba Virtual Exhibition

The Alemba Virtual Exhibition is a collection of demos and videos highlighting some of the latest features in Alemba Service Manager. This is updated frequently making it the perfect place to see exciting new developments for yourself.

You can visit the Alemba Virtual Exhibition here: https://alemba.com/virtual-exhibition

The Alemba Newsletter

Stay up to date with the latest news and communications from Alemba by visiting https://alemba.com and signing up to the newsletter.

Section 4: Complaint Handling Procedure

Process Overview

This is the official Complaint Handling process across Alemba. The objective is to deliver a consistent, high-quality and accountable response to complaints.

This quality procedure is in line with the overall customer service strategy and industry 'best practice'. The following key steps must be followed for all customer complaints received by Alemba staff:







